
Carestream

DR Detectors Family

Marketing Toolkit





Carestream and you. We're better together.

MARKETING TOOLKIT

TABLE OF CONTENTS

INTRODUCTION	3
LOGOS AND IMAGES	4
COPY & VALUE PROPOSITIONS	5
PRODUCT MATRIX	6
SELL SHEETS	7
E-BLAST TEMPLATE & CONTENT	8
CREATE AN E-BLAST FROM PPT	9
SEND AN E-BLAST FROM OUTLOOK	10
LANDING PAGE TEMPLATE	11
SOCIAL MEDIA TUTORIAL	.12
SOCIAL MEDIA	14
PRESENTATION (PPT)	15
E-SIGNATURE	16
PROMOTIONAL VIDEO	17

MARKETING TOOLKIT

ABOUT THIS DOCUMENT

Carestream is committed to providing the marketing support and tools you need to increase sales. This marketing Toolkit offers the personalized elements you need to effectively promote the DR Detectors Family, including logos and photography, social media, e-blast campaigns, and a website. We want to help you energize your DR Detectors Family sales this year. And we're committed to providing all the tools you need for maximum success.

A FAMILY OF OPTIONS.

The Industry Benchmark for Digital Image Capture.

Our solutions provide high-quality X-ray images in seconds for rapid, confident diagnoses and earlier commencement of treatment. Plus, we offer a wide array of Detector models, so you can select precisely the right ones for your facility.

Our portfolio of DR detectors includes wireless, shareable, and fixed models to meet your demands based on exam type, detector size, dosage level, and budget.

Advantages at a Glance:

- Choose the right Detectors for your budget and workflow.
- Upgrade your existing film or CR systems to full wireless DR with a retrofit system and a detector.
- Get the immediate image preview that only DR can provide.
- Benefit from DR's outstanding image quality.
- Various cassette sizes let you choose the best fit for your exams.



MARKETING TOOLKIT

LOGOS AND IMAGES



Using consistent, high-quality graphics and photography in your marketing materials reinforce your customers' perceptions of you and the products you sell.

We're providing logos and images for use across all marketing materials. Images are in high resolution for print and low resolution for use on the Web.

LOGOS



DETECTORS







PHOTOS











X-RAY IMAGES

In this toolkit you'll find a sample of X-ray images. We're continuously building on this library of images and will notify you when new images become available.

Contact Carestream WW Marketing for any special image requests.





MARKETING TOOLKIT

COPY & VALUE PROPOSITIONS



Your website is often the first place end users will see if you have the products they need. Make sure it looks good and offers the most comprehensive purchasing decision information.

A Word document is provided with this kit that includes product details and value propositions you can incorporate into your website or other marketing materials.

We've also included product promotion artwork and files for creating custom headers or artwork for the web pages.

Use the value proposition statements, promotional images, and content supplied to update your website or create your own branded materials.





RADIOLOGIST



RADIOGRAPHER



RADIOLOGY ADMINISTRATOR



PATIENT



PHYSICIST AND BIOMEDICAL ENGINEER



MARKETING TOOLKIT

PRODUCT COMPARISON MATRIX



Use this sales aid to show the features and benefits of the DR Detectors Family as a comparison tool to find the best fit for their inspection applications.

Specification	FOCUS 35 C	DRX-PLUS 3543C	DRX PLUS	LUX 35	DRX-LC
Weight	3.43 kg (with battery)	3.2 kg (with battery)	6.99 lbs / 3.2 kgs (with battery)	4.7 lbs./2.1 kgs. without battery (5.2 lbs* /2.4 kgs with battery)	16 kg (35.27 lbs)
External Dimensions	ISO4090	15.1 x 18.09 x 0.59 in / 38.35 x 45.95 x 1.47 cm	15.1 x 18.09 x 0.59 in / 38.35 x 45.95 x 1.47 cm	15.1 x 18.09 x 0.59 in / 38.35 x 45.95 x 1.47 cm	17" x 48"
Pixel Size (microns)	150um	139um	139um	139um	139um
Scintillator	CsI	GoS/CsI	GoS/CsI	CsI	Csl
Dynamic Imaging Capability	No	Yes	Yes	Yes	No
Beam Detect Mode	Yes	Yes	Yes	Yes	Yes
RFID based registration	No	Yes	Yes	Yes	No
WiFi Capability	802.11 a/b/g/n/ac	802.11 a/b/g/n/ac	802.11 a/b/g/n/ac	802.11 a/b/g/n/ac	802.11 a/b/g/n/ac
On-Board Calibrations	Gain, Offset, Defect	Gain, Offset, Defect	Gain, Offset, Defect	Gain, Offset, Defect	Gain, Offset, Defect
Battery Life (Images in 3hrs)	6.5 hours or 585 maximum images per charge	340 maximum images per charge in "Direct Connect Mode"	340 maximum images per charge in "Direct Connect Mode"	Battery Pack (Normal Version) - 490 images per charge Lite Battery Pack (Light-Weight Version) - 250 images per charge Operational after 3 days in undisturbed "SleepMode"	3h @ 90s cycle Single battery power -6h @ 90 s cycle Dual battery power
AP Mode	Yes	Yes	Yes (transportable lite)	Yes (transportable lite)	Yes
Battery Hot-Swap	No	Yes	Yes	Yes	No
Fluid Ingress	IP44	IP57	IP57	IP57	IPX0
Drop Test Results	75cm (29.5")	60.9cm (24")	24"	36" – meets MIL_Spec_810G	No
X-Factor Enable	No	Yes	Yes	Yes	Yes



MARKETING TOOLKIT

SELL SHEETS



When we work together to promote products, you stand to gain more sales. Be sure to use these materials to create more awareness among your customers.

Lux 35 Detector



DRX-Plus Detector



DRX-Plus 2530C Detector



DRX-LC Detector



Focus 35C Detector







MARKETING TOOLKIT

E-BLAST TEMPLATE & CONTENT



Sending a series of e-blasts to your customers in a predetermined time frame will help to keep your company top-of-mind when they need products.

As part of the Carestream DR Detectors Family advertising schedule, we're deploying a series of e-blasts to professionals that have opted-in to receive our messages.

We're providing the assets used in our e-blasts to use with your name and contact information.















MARKETING TOOLKIT

Instructions to create an **E-blast from** PowerPoint.

Email Marketing Campaigns with Landing Pages – Fast and Affordable!

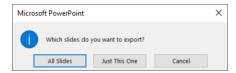


- Download and open the e-blast template provided in this toolkit.
- Edit the text with the information you want to send to your client.
- Once the information is complete, in the slide thumbnail pane, on the left side of the PowerPoint window, select the slide you want to save.
- (4) Click File > Save As (or Save a Copy if your presentation on OneDrive or SharePoint). Navigate to the folder where you want to save your slide.
- Type the name of your slide image in the File name text box.
- (6) Click to open the **Save as Type drop-down menu.** Select one of the following image formats for your slide.

Select: JPEG File Interchange Format (.jpg) or PNG Portable Network Graphics Format (.png)



Click Save. Review the PowerPoint dialog box, and select Just This One to save your selected slide as an image.



MARKETING TOOLKIT

Instructions to send an E-blast from Outlook.

Email Marketing Campaigns with Landing Pages

- Fast and Affordable!



1 Open a new email on Outlook.



2 Click on the insert command.



- Click on the "pictures" icon

 "This Device", choose the e-blast image you created

 Insert Picture From
 on PowerPoint.

 This Device...
- 4 Click on "message" Message
- Select the image and then click on the option "Center text"
- 6 Once the image is centered, click on the "link" icon



- On the "Address" field, Address: Copy and paste the website address of the landing page or the page you want the e-blast to link to. We recommend checking that the link is visualized correctly on your browser first.
- 8 Click on "OK" OK
- Ohoose the recipients, write the email's "Subject" and click "Send"

That's it!, You sent an e-blast from your email quickly and easily.

MARKETING TOOLKIT

LANDING PAGE TEMPLATE



Carestream is actively promoting the DR Detectors Family through e-blast campaigns with a landing page





MARKETING TOOLKIT

Be Social.



Where Should You Post?

LinkedIn is an effective platform for sharing informative content. Professionals who are on LinkedIn are looking for opportunities

Facebook promotes the "human" side of the brand and lets you

Twitter is a place to see the latest news and "what's happening." It's common to use Twitter for

Instagram helps show off company culture and can also your business.

Use Social Media to Engage with Customers and Prospects on the Platforms They Prefer.

Most of your target audience is using social media to find industry-related news and education. Be proactive and connect with your prospects and buyers on the social platforms they use.

- 92% of B2B buyers use social media platforms specifically to engage with industry thought leaders (Bambu, 2019).
- More than 50% of revenue across 14 major industries is generated by social sales. 75% of B2B buyers and 84% of C-level executives are influenced by social media when making purchasing decisions. (smallbizgenius, 2020)

Connecting with customers and prospective customers can benefit you in several ways:

- Build/strengthen relationships
- Introduce yourself to non-customers
- Expose your content to a broader audience
- Create opportunities to engage with customers and prospects

What Should You Post?

LinkedIn is more of an educational platform. Feature informative industry content rather than sales literature on your company's LinkedIn page.

- Share blogs. Embed a link to one of the blogs we've provided in the toolkit. Be sure to comment on why the information is relevant to your audience.
- Share an industry article that would interest your prospects and customers or insights you've learned from a recent webinar or customer visit.*
- Share a photo and interesting comments from a customer visit.* Link to your company website.
- Share information about an upcoming event where people can meet you and your team. Include a link to your company website.
- Share photos and information about new products you are carrying. (It's ok to do occasional product posts.) Link to your company website.
- Share news releases you have created and don't forget the link to your website.
- Make sure your sales team and other employees share the posts on their LinkedIn feeds, too. This will increase the number of people who see the posts.

^{*}Always get permission from customers before posting any information about them.

MARKETING TOOLKIT

Be Social. (Continued)



Where Should You Post?

LinkedIn is an effective platform for sharing informative content. Professionals who are on LinkedIn are looking for opportunities

Facebook promotes the "human" side of the brand and lets you connect with customers in a less

Twitter is a place to see the latest news and "what's happening." It's common to use Twitter for

Instagram helps show off company culture and can also your business.

Facebook is the platform for more promotional and product-focused content.

- Use the product images we've provided in the toolkit. Add your personal comments to the post, and link the post to your company
- Rotate different product videos and images weekly.
- Post photos of your employees at work, having fun, and at events.
- Let people know about community and non-profit events you support.

The content you post on your Facebook and LinkedIn pages can be repurposed on your Twitter feed.

Much of the content you post on your Facebook and LinkedIn pages can also be posted on Instagram. In addition to showcasing company culture, Instagram is an ideal forum for showing off great photos.

Don't Have Social Pages for Your Company?

If your company doesn't have branded social channels, then post the content on your personal social media. We recommend focusing on LinkedIn. Reason: it's likely you and your employees have professional connections with your prospects and customers on LinkedIn. It's less likely that their friends and followers on Facebook are in the medical imaging profession.

MARKETING TOOLKIT

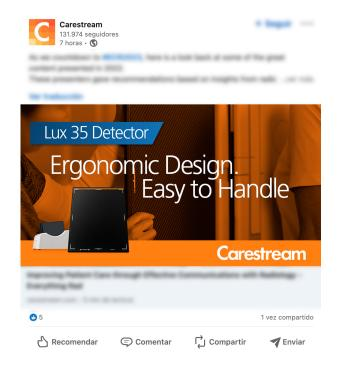
SOCIAL MEDIA SUPPORT



Most of your target audience uses social media to find industry-related news and education. Be proactive and find buyers where they prefer to hang out, rather than hoping they somehow find you.

Today, it's essential to integrate social media into your marketing activities. We've created a social media post and artwork for you to use in your Linked In, Facebook and Instagram accounts.







MARKETING TOOLKIT

PRESENTATION PPT



A PowerPoint is provided for you to present the DR Detectors Family your way. If you have any questions, don't hesitate to contact us.





MARKETING TOOLKIT

E-SIGNATURE



Use this promotional E-Signature in your Email communications to spread the word to customers about the DR Detectors Family with every touch!















MARKETING TOOLKIT

PROMOTIONAL VIDEO



Share our promotional videos to promote the DR Detectors Family dynamically and its full potential to your customers.

















